

# **L2C Interface Specification**

Interface Specification RW-BLE-L2C-IS Version 9.01

2017-04-25



# **Revision History**

Version	Date	Revision Description	Author
8.00	2016-04-15	First version BLE 4.2	FBE
9.00	2017-03-09	BLE 5 (Document version update only)	LT
9.01	2017-04-25	Remove use of peer CID	LT

Document type: Interface Specification Version: 9.01, Release Date: 2017-04-25



# **Table of Contents**

Re	evision	History	γ	2
Ta	ble of 0	Conten	nts	3
Lis	st of Tal	bles ar	nd Figures	4
1	Ove	erview	v	5
	1.1	Doci	rument Overview	6
2	Def	fault Ty	Type and Enumeration Definition	7
3	L20	CAP Ma	lanager (L2CM)	8
4	L20	CAP Co	ontroller (L2CC)	9
	4.1	Ope	erations Flags	10
	4.2	Gen	neric Interface	11
	4.2	.1	L2CC_CMP_EVT	11
	4.3	LE C	Credit Based Connection (aka LE Credit Oriented Channel)	12
	4.3	.1	L2CC_LECB_CONNECT_CMD	15
	4.3	.2	L2CC_LECB_CONNECT_REQ_IND	16
	4.3	.3	L2CC_LECB_CONNECT_CFM	17
	4.3	.4	L2CC_LECB_CONNECT_IND	18
	4.3	.5	L2CC_LECB_DISCONNECT_CMD	19
	4.3	.6	L2CC_LECB_DISCONNECT_IND	20
	4.3	.7	L2CC_LECB_ADD_CMD	21
	4.3	.8	L2CC_LECB_ADD_IND	22
	4.3	.9	L2CC_LECB_SDU_SEND_CMD	23
	4.3	.10	L2CC_LECB_SDU_RECV_IND	24
_	_			

Document type: Interface Specification Version: 9.01, Release Date: 2017-04-25



# **List of Tables and Figures**

Table 1: L2Cap SDU Structure	7
Table 2: L2CC Operation Flags	10
Figure 4-1: LE Credit Based Connection establishment	12
Figure 4-2: SDU transmission and reception over LECB Link and flow control	14
Figure 4-3: Disconnection of a LE Credit Based Connection	14

Document type: Interface Specification Version: 9.01, Release Date: 2017-04-25



# 1 Overview

The RW-BLE Logical Link Control and Adaptation Protocol (L2CAP also named L2C in the document) defines the procedures related the ACL communication between two devices connected over a BLE link.

This document describes common format requirements for parameters accessible on the user interface level.

Document type: Interface Specification Version: 9.01, Release Date: 2017-04-25



#### 1.1 Document Overview

This document describes the non-standard interface of the RW-BLE L2CAP implementation. Along this document, the interface messages will be referred to as API messages for the profile block(s).

Their descriptions will include their utility and reason for implementation for a better understanding of the user and the developer that may one day need to interface them from a higher application.

Moreover, it is recommended that the user check the html-based documentation of the RW-BLE Host, which is derived from actual RW-BLE host code and formatted via Doxygen. This material can further provide information on RW-BLE L2C implementation (e.g. data structures, states, message calling).

Document type: Interface Specification Version: 9.01, Release Date: 2017-04-25



# 2 Default Type and Enumeration Definition

# ❖ l2cc\_sdu

Туре	Parameters	Description
uint16_t	cid	L2CAP Channel Identifier
uint16_t	credit	Number of credit used (information fill by SW)
uint16_t	length	SDU Data length
uint8_t[]	data	SDU Data

Table 1: L2Cap SDU Structure

Document type: Interface Specification Version: 9.01, Release Date: 2017-04-25



# 3 L2CAP Manager (L2CM)

The L2CAP manager does not provide any API. It's in charge of managing number of transmission buffers available at controller level.

Document type: Interface Specification Version: 9.01, Release Date: 2017-04-25



# 4 L2CAP Controller (L2CC)

L2CAP Controller (L2CC) is a multi-instantiated task used to manage ACL communication between devices.

Not described into this document because not available at Application and/or Profile level, it's in charge of the protocol communication such as Attribute protocol, Secure Management protocol or Signaling protocol.

This module provides to Application and/or Profiles an API to create or manage LE Credit Based Connection (LECB).

Also it provides a communication Pipe between two connected devices using an established LE Credit Based Connection.

The L2CAP Controller block has handlers for these messages, defined in I2cc\_task.h.

Document type: Interface Specification Version: 9.01, Release Date: 2017-04-25



# 4.1 Operations Flags

The block uses request flag options embedded in the interface message sent to L2CAP Controller. This flag ensures correct handling of the operation request from the application.

Value	Flag	Description
0x00	L2CCC_NO_OP	No operation
	LE Cr	edit Based Connection management
0x01	L2CC_LECB_CONNECT	Initiate establishment of a LE credit based connection
0x02	L2CC_LECB_DISCONNECT	Disconnect a LE Credit Based connection
0x03	L2CC_LECB_CREDIT_ADD	Increment number of credit for a local channel
0x04	L2CC_LECB_SDU_SEND	Send SDU over LE credit based connection

Table 2: L2CC Operation Flags

Document type: Interface Specification Version: 9.01, Release Date: 2017-04-25



# 4.2 Generic Interface

The generic L2CAP Controller offers a set of commands that are completed with following command completed event message.

## 4.2.1 L2CC\_CMP\_EVT

#### Parameters:

Туре	Parameters	Description
uint8_t	operation	L2CC operation code (see Table 2)
uint8_t	status	Status of the operation (see [4])
uint16_t	cid	L2CAP Channel identifier
uint16_t	credit	Number of peer credit used - only relevant for LECB

# Description:

Complete event for L2CAP operations. All operation triggers this event when operation is finished.



## 4.3 LE Credit Based Connection (aka LE Credit Oriented Channel)

The LE credit based Connection, also called Connection Oriented Channel (COC) is an L2CAP feature managed by L2CAP Controller Task. It allows a LE Service to create a dedicated channel on a specific link.

Peer service client should connect to this LE Credit Based Connection before exchanging any packets.

## Registration of LE Protocol/Service Multiplexer (LE\_PSM)

On Server side, in order to accept a LE Credit Based connection from peer device on a specific LE\_PSM, application/profile has to first register it. Any connection from peer device on an unregister LE\_PSM is automatically rejected by L2CAP controller task without informing application. Registration of LE\_PSM is managed by Generic Access Profile Manager (GAPM) task (see [7]) this should be done at device initialization.

LE PSM is a <u>unique</u> parameter which corresponds to:

Range	Туре	Server Usage	Client Usage
0x0001 - 0x007F	, ,	implementations	LE_PSM may be assumed for fixed service. Protocol used is indicated by the LE_PSM as defined in the Bluetooth SIG assigned numbers page.
0x0080 - 0x00FF	,	given implementation or	LE_PSM shall be obtained from the service in GATT upon every reconnection. LE_PSM for one direction will typically be different from the other direction.
0x0100 - 0xFFFF	Reserved	Not applicable	Not applicable

#### Connection to a specific LE Credit Based channel

Figure 4-1 shows a normal LE Credit based Connection establishment.

First, before any connection, the server side has to register a LE Protocol/Service Multiplexer (LE\_PSM).

Then over a BLE Link, client side can initiate a LE Credit Based connection using L2CC LECB CONNECT CMD message.

On server side, if LECB connection request pass all internal sanity check, a L2CC\_LECB\_CONNECT\_REQ\_IND is issued to task that manage the requested LE\_PSM. A L2CC\_LECB\_CONNECT\_CFM message has then to be sent in response to accept or not the connection.

Finally both client and server receive a L2CC\_LECB\_CONNECT\_IND message when LECB connection is established.

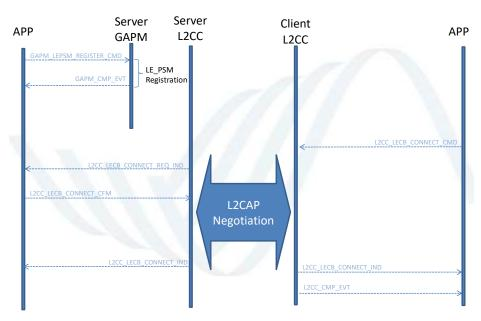


Figure 4-1: LE Credit Based Connection establishment

Document type: Interface Specification Version: 9.01, Release Date: 2017-04-25



At LE Credit Based connection establishment, each device provides:

- Maximum Transmission Unit (MTU) size which is the Max SDU size that can be received
- Maximum Packet Size (MPS) which is the maximum LE-Frame size (L2CAP PDU size) that device can receive
- Local device channel identifier which shall be between specified range: [0x40, 0x7F]
- Number of local credit. On current implementation, this number of credit shall be at least **N** in order to receive at least a complete SDU.
  - O N = floor( ((MTU + 2) + (MPS -1)) / MPS ) + 1

#### Data transfer and flow control

Figure 4-2 shows Service Data Unit (SDU) transfer and flow control.

#### • SDU Transmission:

To send a SDU, application has to send L2CC\_LECB\_SDU\_SEND\_CMD message with destination channel identifier and data. A L2CC\_CMP\_EVT is issued by L2CAP controller task when the SDU is ready to be sent over BLE link.

The L2Cap controller task is in charge of segmenting the SDU in several LE-Frames according to peer device Max Packet Size (MPS). For each LE-Frame, one peer credit is used. When number of peer credit reach zero, no more LE-Frame are sent until peer device increment its local number of credit. When peer device increment its number of credit, automatically the SDU send is resumed. When all segment have been pushed to controller, L2CAP controller task inform application that SDU transfer is over using L2CC CMP EVT and provide number of credit used.

**Note:** It's not allowed to request transmission of a new SDU until the L2CC\_CMP\_EVT is received for previous SDU. In the other hand, it's possible to request SDU transmission even if there is no more credit available for peer device.

## SDU Reception:

When a SDU is fully received at L2CAP controller level (L2CC is in charge of packet reassembly) the L2CC\_LECB\_SDU\_RECV\_IND message is issued to application with received data and number of credit used.

Application is in charge, when received SDU is processed, to re-increment number of credit using L2CC LECB ADD CMD.

Application is also informed with L2CC\_LECB\_ADD\_IND message when peer device adds credit on its channel. This message is here only for information but can be ignored by application.

**Note:** L2Cap Controller task has an automatic credit adding mechanism. When a SDU is received with multiple LE-Frames, if LE-Frame size is less than connection Max Packet Size (MPS), task checks if number of credit used is greater than number of credit expected. If too many credits are used, L2CAP provides more number of credits to peer device.



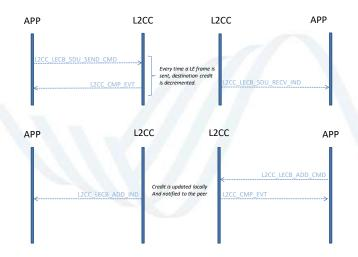


Figure 4-2: SDU transmission and reception over LECB Link and flow control

#### Disconnection

Figure 4-3 shows that the disconnection can be initiated by both device of a LE Credit Based Connection using L2CC\_LECB\_DISCONNECT\_CMD message. When the communication is over, a L2CC\_LECB\_DISCONNECT\_IND is issued by L2CAP controller task.

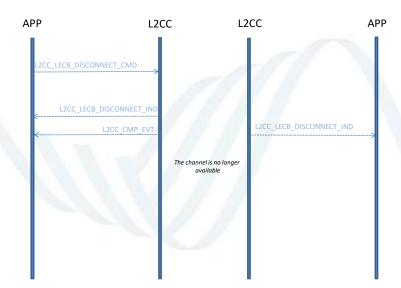


Figure 4-3: Disconnection of a LE Credit Based Connection.

Document type: Interface Specification Version: 9.01, Release Date: 2017-04-25



# 4.3.1 L2CC\_LECB\_CONNECT\_CMD

#### Parameters:

Туре	Parameters	Description	
uint8_t	operation	GAPC requested operation (see Table 2):	
		- L2CC_LECB_CONNECT: LE credit based connection establishment	
uint16_t	le_psm	LE Protocol/Service Multiplexer	
uint16_t	local_cid	Local Channel identifier (range [0x40, 0x7F])	
		0: automatically allocate a free channel	
uint16_t	local_credit	Credit allocated for the LE Credit Based Connection	
		Shall be at least: floor(((MTU + 2) + (MPS - 1)) / MPS) + 1	
		To be sure that 1 SDU can be fully received without requesting credits to application	
uint16_t	local_mtu	Maximum SDU size - Shall not exceed device MTU that local device can receive	
uint16 t	local mps	Maximum Packet size - Shall not exceed device MPS that local device can receive	

#### Response:

L2CC\_LECB\_CONNECT\_IND: Triggered when connection is created

L2CC\_CMP\_EVT: When operation is completed.

#### **Description:**

Initiate establishment of a LE Credit based channel for specific LE Protocol/Service Multiplexer.

If the Local channel identifier is set to zero, host stack will find an available channel in the authorized range. Value of allocated channel is provided in L2CC\_LECB\_CONNECT\_IND message.

Document type: Interface Specification Version: 9.01, Release Date: 2017-04-25



# 4.3.2 L2CC\_LECB\_CONNECT\_REQ\_IND

#### Parameters:

Туре	Parameters	Description
uint16_t	le_psm	LE Protocol/Service Multiplexer
uint16_t	peer_cid	Peer channel identifier used for the LE Credit Based Connection
uint16_t	peer_mtu	Maximum SDU size that peer device can receive
uint16_t	peer_mps	Maximum Packet size that peer device can receive

## Response:

L2CC\_LECB\_CONNECT\_CFM: to confirm that connection can be established or not.

# **Description:**

Event triggered when peer device requests a LE Credit connection to be established.

Document type: Interface Specification Version: 9.01, Release Date: 2017-04-25



# 4.3.3 L2CC\_LECB\_CONNECT\_CFM

#### Parameters:

Туре	Parameters	Description	
uint16_t	peer_cid	Peer channel identifier	
uint8_t	accept	1 to accept the incoming connection	
		<b>0</b> to reject it	
uint16_t	local_cid	Local Channel identifier (range [0x40, 0x7F])	
		O: automatically allocate a free channel	
uint16_t	local_credit	Credit allocated for the LE Credit Based Connection	
		Shall be at least: floor(((MTU + 2) + (MPS - 1)) / MPS) + 1	
		To be sure that 1 SDU can be fully received without requesting credits to application	
uint16_t	local_mtu	Maximum SDU size - Shall not exceed device MTU that local device can receive	
uint16_t	local_mps	Maximum Packet size - Shall not exceed device MPS that local device can receive	

#### Response:

L2CC\_LECB\_CONNECT\_IND: When connection creation is over or if an error occurs

# **Description:**

Response to L2CC\_LECB\_CONNECT\_REQ\_IND for accepting or rejecting an incoming LE Credit based connection for specific LE Protocol/Service Multiplexer. Status reflects the result of the operation and should be filled according to the following table.

Document type: Interface Specification Version: 9.01, Release Date: 2017-04-25



# 4.3.4 L2CC\_LECB\_CONNECT\_IND

## Parameters:

Туре	Parameters	Description
uint8_t	status	Status of the connection establishment (see [4])
		GAP_ERR_NO_ERROR means connection established
uint16_t	le_psm	LE Protocol/Service Multiplexer
uint16_t	local_cid	Local Channel identifier
uint16_t	peer_credit	Peer number of credits for the LE Credit Based Connection
uint16_t	peer_mtu	Peer Maximum SDU size that can be received
uint16_t	peer_mps	Peer Maximum Packet size that can be received

# Description:

Event triggered when LE Credit connection is established.

Document type: Interface Specification Version: 9.01, Release Date: 2017-04-25



# 4.3.5 L2CC\_LECB\_DISCONNECT\_CMD

#### Parameters:

Туре	Parameters	Description
uint8_t	operation	L2CC requested operation (see Table 2):
		- L2CC_LECB_DISCONNECT: LE credit based disconnection request
uint16 t	local cid	Local channel identifier

# Response:

L2CC\_LECB\_DISCONNECT\_IND: Triggered when connection is terminated L2CC\_CMP\_EVT: When operation completed.

# **Description:**

Disconnect an LE Credit Based connection

Document type: Interface Specification Version: 9.01, Release Date: 2017-04-25



# 4.3.6 L2CC\_LECB\_DISCONNECT\_IND

#### Parameters:

Туре	Parameters	Description	
uint16_t	local_cid	Local Channel identifier	
uint8_t	reason	Reason for disconnection (see [4])	

# Description:

Event triggered when a LE Credit connection is terminated.

Document type: Interface Specification Version: 9.01, Release Date: 2017-04-25



# 4.3.7 L2CC\_LECB\_ADD\_CMD

## Parameters:

Туре	Parameters	Description		
uint8_t	operation	L2CC requested operation (see Table 2):		
		- L2CC_LECB_CREDIT_ADD: Add credit to local channel		
uint16_t	local_cid	Local Channel identifier		
uint16_t	credit	Number of credits added locally for channel identifier		

# Response:

L2CC\_CMP\_EVT: When operation completed.

# **Description:**

Inform peer device that new credits are available for LE Credit Connection

Document type: Interface Specification Version: 9.01, Release Date: 2017-04-25



# 4.3.8 L2CC\_LECB\_ADD\_IND

#### Parameters:

Type Parameters		Description		
uint16_t local_cid		Local Channel identifier		
uint16 t	peer added credit	Relative number of credit added by peer on its channel identifier		

# **Description:**

Event triggered when peer device increases number of credit. This event can be ignored by application, just used for information.

Document type: Interface Specification Version: 9.01, Release Date: 2017-04-25



## 4.3.9 L2CC\_LECB\_SDU\_SEND\_CMD

#### Parameters:

Туре	Parameters	Description		
uint8_t	operation	L2CC requested operation (see Table 2):		
		- L2CC_LECB_SDU_SEND: Send a SDU		
uint16_t	offset	Internal value, no need to initiate it.		
struct I2cc_sdu	sdu	SDU information (see Table 1)		

#### Response:

L2CC\_CMP\_EVT: When device controller is ready to send full SDU packet.

#### **Description:**

Send a Service Data Unit (SDU) to peer device.

Application has to wait L2CC\_CMP\_EVT before sending a new SDU on same channel identifier.

Application can send simultaneously several SDU on different channel identifier without waiting for L2CC\_CMP\_EVT message.

There is no need to have credit on peer channel identifier to request sending SDU. L2CAP controller task will send it as soon as new credits are added by peer device.

Number of credit used for packet transmission is present in L2CC\_CMP\_EVT message.

Document type: Interface Specification Version: 9.01, Release Date: 2017-04-25



# 4.3.10 L2CC\_LECB\_SDU\_RECV\_IND

#### Parameters:

Туре	Parameters	Description			
uint8_t	status	Status of the packet reception(see [4])			
		GAP_ERR_NO_ERROR means packet correctly received			
uint16_t	offset	Internal value, can be ignored			
struct l2cc_sdu	sdu	SDU information (see Table 1)			

## **Description:**

Event triggered when a complete Service Data Unit (SDU) has been received from peer device.

This message contains receive SDU data and number of local credit used for the reception.

When the SDU is processed, application should request to add used credit to ensure reception of new SDU from peer device using L2CC\_LECB\_ADD\_CMD.

Document type: Interface Specification Version: 9.01, Release Date: 2017-04-25



# **References**

	Title	Specification of the Bluetooth System				
[4]	Reference	Bluetooth Specification				
[1]	Version	5.0	Date	2016-12-06		
	Source	Bluetooth SIG	Bluetooth SIG			

	Title	itle RW-BLE-SW-HOST-FS				
[2]	Reference RW-BLE Host Functional Specification					
[2]	Version	9.00	Date	2017-03-09		
	Source RivieraWaves SAS					

	Title	RW-BLE-SW-IS				
[2]	Reference	Interface Specification of RW-BLE Link Layer				
[3]	Version	9.00	Date	2017-03-09		
	Source	RivieraWaves SAS				

	Title					
	Reference					
[4]	Version	9.00 <b>Date</b> 2017-03-09				
Source RivieraWaves SAS						

	Title	org.bluetooth.characteristic.gap.appearance			
	Reference	Bluetooth appearance field description  N/A  Date  N/A  http://developer.bluetooth.org/gatt/characteristics/Pages/CharacteristicViewer.aspx?u =org.bluetooth.characteristic.gap.appearance.xml			
[5]	Version				
	Source				

	Title	AD Type			
	Reference	EIR Data Type and Advertising Data Type (AD Type) Values			
[6]	Version	N/A Date N/A			
	Source	https://www.bluetooth.org/en-us/specification/assigned-numbers-overview/generic-access-profile			

	Title	RW-BLE-GAP-IS Generic Access Profile Interface Specification			
[7]	Reference				
[7]	Version	9.00	Date	2017-03-09	
	Source	RivieraWaves SAS			